



DISCLAIMER This presentation ("Presentation") is made available by The Hongkong and Shanghai Hotels, Limited ("HSH") for general purposes only. Nothing contained in this Presentation is intended to constitute a public offer under any legislation or an invitation or inducement to engage in any investment activity. No liability will be accepted for any loss or damage howsoever arising from or in reliance upon the contents of this Presentation. HSH makes no recommendation to buy, sell or otherwise deal in shares of HSH or in any other securities or investments whatsoever and you should neither rely nor act upon, directly or indirectly, any information contained in the Presentation as investment advice in respect of any such investment activity. Any person at any time considering in engaging in investment activity should seek appropriate professional, financial or other advice and not rely on the information contained in the Presentation.







AGENDA

FINANCIAL HIGHLIGHTS

•

PROJECTS

♦

OUTLOOK

•

Q&A







RESULTS FOR HY 2016

HK\$ MILLION	2016	2015	CHANGE
TURNOVER	2,606	2,690	(3%)
EBITDA	525	642	(18%)
EBITDA MARGIN	20%	24%	(4pp)
NON-OPERATING ITEMS	54	236	(77%)
PROFIT ATTRIBUTABLE TO SHAREHOLDERS	198	477	(58%)
EPS (HK CENTS)	13	31	(58%)
UNDERLYING PROFIT	152	265	(43%)
UNDERLYING EPS (HK CENTS)	10	17	(41%)
INTERIM DIVIDEND PER SHARE	4	5	(20%)



OPERATING RESULTS FOR HY 2016

HK\$ MILLION	2016	2015	VARIANCE
REVENUE			
HOTELS	1,898	1,954	(3%)
COMMERCIAL PROPERTIES	456	459	(1%)
CLUBS AND SERVICES	252	277	(9%)
	2,606	2,690	(3%)
EBITDA			
HOTELS	226	317	(29%)
COMMERCIAL PROPERTIES	278	295	(6%)
CLUBS AND SERVICES	21	30	(30%)
	525	642	(18%)

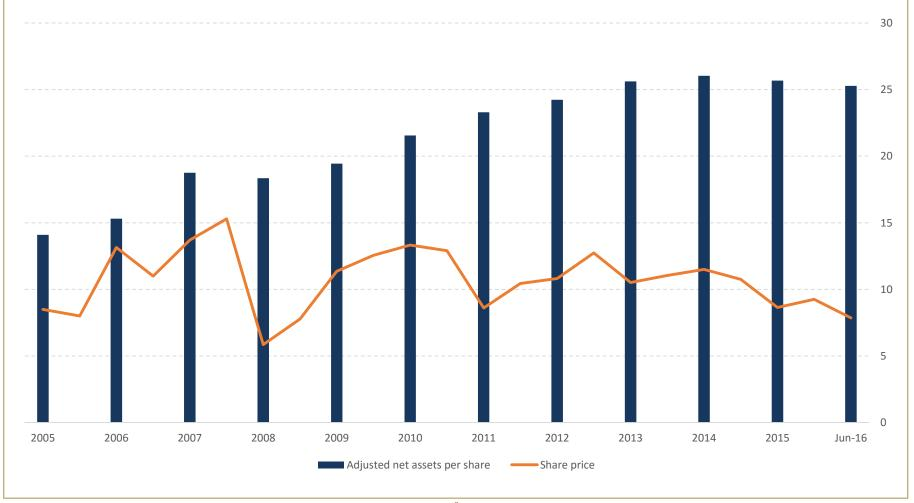


CASHFLOW & CAPITAL EXPENDITURE

HK\$ MILLION	2016	2015
EBITDA	525	642
NET CHANGE IN WORKING CAPITAL AND TAX PAYMENT	56	(30)
NET CASH GENERATED FROM OPERATING ACTIVITIES	581	612
CAPITAL EXPENDITURE ON EXISTING ASSETS	(507)	(201)
NET CASH INFLOW AFTER NORMAL CAPEX	74	411
DIVIDENDS AND NET FINANCING CHARGES	(115)	(103)
CAPITAL EXPENDITURE / INJECTION ON NEW PROJECTS	(126)	(134)
NET CASH INFLOW/(OUTFLOW) FOR THE PERIOD	(167)	174



NET ASSET VALUE



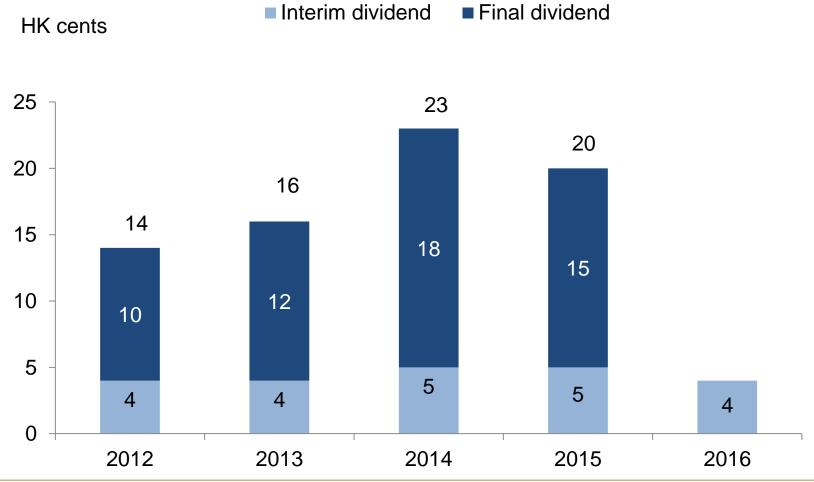


STRONG BALANCE SHEET WITH CONSERVATIVE GEARING

HK\$ MILLION	30 JUN 2016	31 DEC 2015
GROSS BORROWINGS	6,558	6,192
NET BORROWINGS	3,849	3,273
NET DEBT TO EBITDA (TIMES)	3.7x	2.3X
NET GEARING	10%	8%
WEIGHTED AVERAGE GROSS INTEREST RATE	2.1%	2.2%
NET INTEREST COVER (TIMES)	6.8x	14.9x



DIVIDEND PER SHARE









THE PENINSULA LONDON



 As announced on 26 July 2016, HSH will have 100% ownership of the leasehold following a restructuring of our partnership with Grosvenor



THE PENINSULA YANGON





THE PENINSULA ISTANBUL






THE PENINSULA





























































SUMMARY



- Soft environment in Hong Kong for tourism, high-end retail and luxury residential
- Global uncertainty as a result of unfortunate terrorist incidents
- We are not dissatisfied with the operating results of the group and remain optimistic for the traditional autumn high season
- We have made good progress on our projects and have signed Heads of Terms to assume 100% ownership of the leasehold of The Peninsula London
- HSH is celebrating its 150th anniversary in 2016





